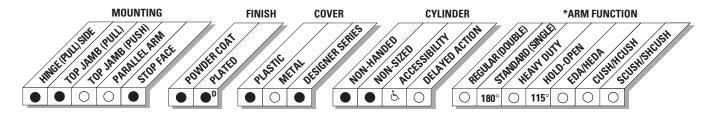
CLOSER MOUNTS
\*HINGE (PULL) SIDE
TOP JAMB (PULL SIDE)
STOP FACE (PUSH SIDE)

\*HINGE (pull) side mount shown

The 1460T is a fully universal slim line, single lever (track) arm closer designed for interior use on narrow headframes and top rails. The modern styling and small projection make it an excellent choice for interior doors.

The 1460T Series is UL and ULC listed for self-closing doors without hold-open. Tested and certified under ANSI Standard A156.4, grade one.

- ► Standard 1460T series closer shipped with a standard arm, a slim line plastic cover, a standard track, a track roller, and self reaming and tapping screws. See 1460T Series page 27 & 28 for options.
- Multiple cover options include; Standard (Slim line), Smooth Slim line (EC), Full and Designer Series.
- ► Non-sized (2-4) cylinders adjustable for interior doors to 4'0".
- Non-handed closer mounts hinge side, top jamb (pull side), and stop face on either right or left swinging doors.
- ► 1461T meets ADA requirements. See 1460T Series page 29.
- Standard or optional custom powder coat finish.
- Optional plated finish on Designer Series metal cover, arm and fasteners.
- ► Optional SRI primer for installations in corrosive conditions.



- AvailableNot available
- Closer available with less than 5.0 lbs. opening force on 36" door.
- \* Maximum opening/hold-open point with standard template. Hinge side mount.
- D = For Designer series only.



# **HINGE (PULL) SIDE MOUNTING**

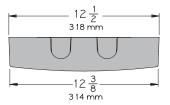
#### **MAXIMUM OPENING**

Templating allows up to 180°, trim and frame permitting, limited to 115° when optional bumper is installed.

Consult factory if door will be held open at 180°

Hold-open points at 85°, 90°, 95°, 100°, 110° or 115° with hold-open tracks.

## Optional, Non-handed Designer Series Metal Cover





# ▶ **Butt Hinges** should not exceed 5" (127 mm) in width.

-12 <u>1</u> — 311 mm

(H)

 $1\frac{1}{4}$  32 mm

-2<u>1</u> 64 mm

-3<u>15</u>-

100 mm

-2<u>3</u> 60 mm

2

22<u>3</u> – 578 mm  $1\frac{7}{16}$  – 37 mm

-2<u>1</u> 64 mm

1460T - 18

- ► **Auxiliary Stop** is recommended where a door cannot swing 180°. Optional track bumper assembly assists backcheck in cushioning the opening swing of the door. It is not intended to replace an auxiliary stop.
- ► **Reveal** should not exceed 1/8" (3 mm).
- Top Rail less than 2 1/2" (64 mm) requires PLATE, 1460T-18. Plate requires 1 1/2" (38 mm) minimum. With Full cover, use PLATE, 1460T-18FC. With Designer Series metal cover, use PLATE, 1460T-18DS1.
- ► **Clearance** of 2 3/8" (60 mm) behind door required for installation.

# **Options**

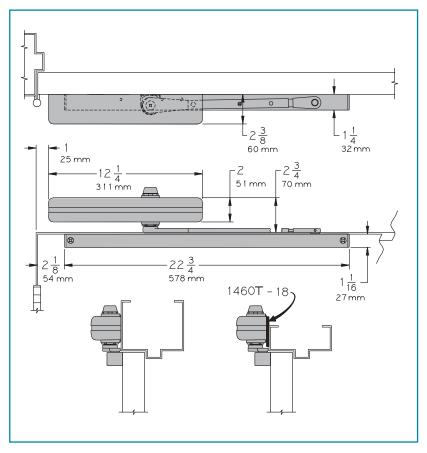
- ► Regular track with bumper.
- ► Hold-open track.
- ► Hold-open track with bumper.
- ► Full cover. (FC)
- ► Smooth Slim line cover. (EC)
- ► Designer Series metal cover. (DS1)

#### **Special Templates**

Customized installation templates or products may be available to solve unusual applications.

Contact LCN for assistance.





# ► **Butt Hinges** should not exceed 5" (127 mm) in width.

- ► **Auxiliary Stop** is recommended where a door cannot swing 180°. Track bumper assembly assists backcheck in cushioning the opening swing of the door. It is not intended to replace an auxiliary stop.
- ► **Head Frame** less than 2 3/4" (70 mm) requires PLATE, 1460T-18. Plate requires 1 3/4" (44 mm) minimum. With full cover, use PLATE, 1460T-18FC. With Designer Series metal cover, use PLATE, 1460T-18DS1.
- ► **Reveal** (hinge side) should not exceed 1/8" (3 mm).
- ► **Top Rail** minimum 1 1/4" (32 mm).
- ► Clearance 1 1/4" (32 mm) behind door for installations.

# TOP JAMB (PULL SIDE) MOUNTING

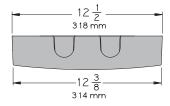
#### **MAXIMUM OPENING**

Templating allows up to 180°, limited to 115° when optional bumper is installed.

Consult factory if door will be held open at 180°

Hold-open points at 85°, 90°, 95°, 100°, 110° or 115° with hold-open tracks.

#### Optional, Non-handed Designer Series Metal Cover





# **Options**

- Regular track with bumper.
- ► Hold-open track.
- ► Hold-open track with bumper.
- ► Full cover. (FC)
- ► Smooth Slim line cover. (EC)
- ► Designer Series metal cover. (DS1)

## **Special Templates**

Customized installation templates or products may be available to solve unusual applications.

Contact LCN for assistance.



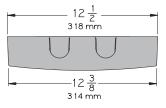
# STOP FACE (PUSH SIDE) MOUNTING

#### **MAXIMUM OPENING**

Templating allows 110°, limited to 100° when optional bumper is installed.

Hold-open points at 85°, 90°, 95°, or 100° with hold-open tracks.

#### Optional, Non-handed Designer Series Metal Cover





# 2 3 8 1 1 1 4 60 mm 32 mm 22 3 4 578 mm 12 1 16 27 mm 51 mm 51 mm 51 mm

- ► **Butt Hinges** should not exceed 5" (127 mm) in width.
- ► Auxiliary Stop is recommended where a door cannot swing 110°.

  Track bumper assembly assists backcheck in cushioning the opening swing of the door. It is not intended to replace an auxiliary stop.
- ► **Clearance** 1460T projects 2 3/8" (60 mm) from door face.
- ► **Top Rail** less than 4" (102 mm) measured from the stop face requires PLATE, 1460T-18PA. Plate requires 1 1/2" (38 mm) minimum. With Full cover, use PLATE, 1460T-18PAFC. With Designer Series metal cover, use PLATE, 1460T-18PADS1.
- **Stop Width** minimum 1 1/4" (32 mm).

# **Options**

- ► Regular track with bumper.
- ► Hold-open track.
- ► Hold-open track with bumper.
- ► Full cover. (FC)
- ► Smooth Slim line cover. (EC)
- ► Designer Series metal cover. (DS1)

## **Special Templates**

Customized installation templates or products may be available to solve unusual applications. Contact LCN for assistance.



## **CYLINDERS**

# **CYLINDER, 1460T-3071**

Standard, non-handed cast iron cylinder assembly. For various applications see "Table of Sizes" on 1460T Series page 29.

# **COVERS**

#### **COVER, 1460T-72**

Standard, non-handed, slim line plastic cover with feature strip.

#### **LEAD LINED COVER. 1460T-72LL**

Optional non-handed cover.

# **FULL COVER, 1460T-72FC**

Optional, non-handed, plastic cover provides complete enclosure.

#### **DESIGNER METAL COVER, 1460T-72DS1**

Optional, non-handed designer series metal full cover provides complete enclosure with a stylish look. Required for plating option and custom powder coat finishes.

#### **COVER, 1460T-72EC**

Optional, non-handed Smooth Slim line plastic cover.

#### **ARM**

## **STANDARD ARM, 1460T-3077T**

Non-handed single lever arm mounts hinge side, top jamb, or stop face.

Track roller not included with arm.

#### **TRACKS**

#### STANDARD TRACK, 1460T-3038

Standard, non hold-open, non-handed track mounts on either side of the door.

Will accept hold-open clip and/or bumper assembly.

## STANDARD TRACK with BUMPER, 1460T-3038B

Optional, non hold-open, non-handed track with bumper mounts on either side of the door.

Will accept hold-open clip.

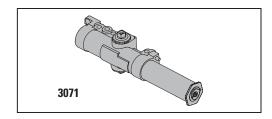
#### **HOLD-OPEN TRACK, 1460T-3038H**

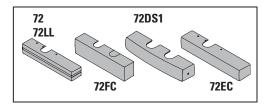
Optional, non-handed hold-open track mounts on either side of the door.

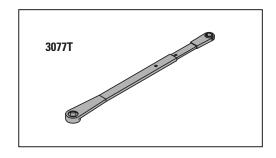
Will accept bumper assembly.

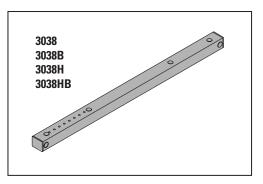
#### **HOLD-OPEN TRACK with BUMPER, 1460T-3038HB**

Optional, non-handed hold-open track with bumper mounts on either side of the door.











# **INSTALLATION ACCESSORIES**

## PLATE, 1460T-18,1460T-18DS1,1460T-18FC

Required for hinge side mount where top rail is less than 2 1/2" (64 mm).

Required for top jamb mount when head frame is less than 2 3/4" (70 mm).

Plate requires minimum 1 1/2" (38 mm) top rail or 1 3/4" (44 mm) head frame minimum.

With Full cover, use PLATE, 1460T-18FC.

With Designer Series metal cover, use PLATE, 1460T-18DS1.

#### PLATE, 1460T-18PA,1460T-18PADS1,1460T-18PAFC

Required for stop face mounting where top rail is less than 4" (102 mm), measured from the stop.

Plate requires 1 1/2" (38 mm) minimum top rail.

With Full cover, use PLATE, 1460T-18PAFC.

With Designer Series metal cover, use PLATE, 1460T-18PADS1.

# **TRACK BUMPER, 1460T-169**

Mounts in track to assist backcheck, does not replace auxiliary stop.

Limits maximum opening.

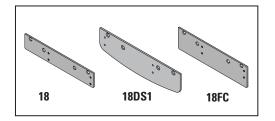
Consists of bumper, bumper post, and mounting screw.

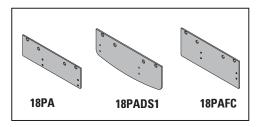
#### **HOLD-OPEN CLIP, 1460T-3054**

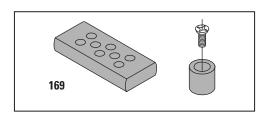
Mounts in track to provide hold-open function. Hold-open point controlled by clip location.

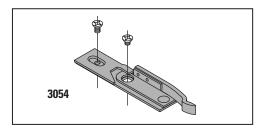
## TRACK ROLLER, 1460T-3034

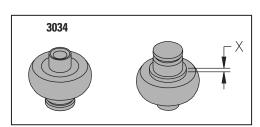
Quiet, low friction roller assembly. Shoulder dimension "X" = 1/8" (3 mm).













## **TABLE OF SIZES** Select closer based on width of door.

The spring power of a 1460T cylinder is adjustable from size 2 to size 4 and is shipped adjusted to size 3. The closing power of 1460T series cylinders may be increased 50%. The spring power of a 1461T cylinder is adjustable from size 1 to size 2 and is shipped adjusted to size 1.

Indicates recommended range of door width for closer size.

#### **INTERIOR DOOR WIDTH**

26 660			4" 38 lmm 965		48" 1219mm
*1460T		size 2	size 3	size 4	
Minir Do Wid	or	<b>*</b> Adjus	table Size 2 t	hru 4	

#### **INTERIOR DOOR WIDTH**

26 660i			34" 34mm	38 965n			48" 1219mm
*1461T		size 2	size	3		size 4	
Minir Do Wic	or	* Adju	stable Siz	e 1 th	nru 2		

# **REDUCED OPENING FORCE 1460T CLOSERS**

**CAUTION!** Any manual door closer, including those certified by BHMA to conform to ANSI Standard A156.4, that is selected, installed and adjusted based on ADA or other reduced opening force requirements may not provide sufficient power to reliably close and latch a door.

Refer to POWER OPERATORS section for information on systems that meet reduced opening force requirements without affecting closing power.

	DOOR WIDTH	36"	42"	48"
E	8.5* lbs.	N/A	N/A	N/A
	5.0* lbs.	1461T	1461T	1461T

<sup>\*</sup> Maximum opening force

## **HOW-TO-ORDER 1460T SERIES CLOSERS**

1. SELECT CYLINDER SIZE  ☐ 1461T (ADA) ☐ 1460T (adjustable from size 2 to 4)
2. SPECIFY FINISH  Standard Powder Coat  Aluminum, Dark Bronze , Tan, Statuary, Light Bronze, Black, Brass.
Closer will be shipped with: - STANDARD COVER STANDARD ARM, - STANDARD TRACK, - TRACK ROLLER - SELF-REAMING and TAPPING SCREWS unless options listed below are selected.
CLOSER OPTIONS COVER  Lead Lined (LL) Full cover (FC) Smooth Slim Line (EC) Designer Series metal full cover (non-handed)
(DS1)  FINISH  Custom Powder Coat (RAL)  (non-handed designer series metal cover required)  Plated Finish, US  (non-handed designer series metal cover required)
□ SRI primer  TRACK □ Standard with Bumper (BUMPER) □ Hold-Open (H) □ Hold-Open with Bumper (HBUMPER)
SCREW PACK  ☐ TB* w/Self-Reaming and Tapping Screws (TBSRT)  ☐ Wood & Machine Screw (WMS)  ☐ TB*, Wood & Machine Screw (TBWMS)  ☐ TORX Machine Screw (TORX)  ☐ TB* & TORX Machine Screw (TBTRX)  * Specify door thickness if other than 1 3/4".
SPECIAL TEMPLATE  ST  INSTALLATION ACCESSORIES
☐ Plate, 1460T-18 ☐ Plate, 1460T-18DS1 ☐ Plate, 1460T-18FC ☐ Plate, 1460T-18PA ☐ Plate, 1460T-18PADS1 ☐ Plate, 1460T-18PAFC

